The Distortion of Approval Voting with Runoff

Soroush Ebadian University of Toronto Toronto, Canada soroush@cs.toronto.edu Mohamad Latifian University of Toronto Toronto, Canada latifian@cs.toronto.edu Nisarg Shah University of Toronto Toronto, Canada nisarg@cs.toronto.edu

ABSTRACT

Recent work introduces *approval with runoff* voting, in which voters cast approval ballots, two finalists are selected, and a runoff election is conducted between them to choose the final winner by majority voting. While the more common plurality with runoff voting admits only one reasonable choice of the two finalists (the two candidates with the most plurality votes), the use of approval ballots in the first stage opens up the possibility of using many reasonable ways to choose the two finalists. What is the *optimal* way to choose the two finalists?

In this work, we answer this question using the distortion framework, in which the performance of every voting system is quantitatively measured by its worst-case social welfare approximation ratio, also known as distortion. We prove that the best distortion achievable by approval voting with (majority) runoff is $\Theta(m^2)$ with deterministic finalist selection and $\Theta(m)$ with randomized finalist selection, where *m* is the number of candidates. This is actually worse than what simple approval voting without any runoff achieves ($\Theta(m)$ and $\Theta(\sqrt{m})$, respectively). We pinpoint the use of majority runoff in the second stage as the culprit, propose a candidate *proportional runoff* system that declares each finalist the winner with probability equal to the fraction of voters who prefer it, and analyze the extent to which it can help curb the distortion.

KEYWORDS

Approval Voting; Runoff; Distortion

ACM Reference Format:

Soroush Ebadian, Mohamad Latifian, and Nisarg Shah. 2023. The Distortion of Approval Voting with Runoff. In *Proc. of the 22nd International Conference on Autonomous Agents and Multiagent Systems (AAMAS 2023), London, United Kingdom, May 29 – June 2, 2023, IFAAMAS, 9 pages.*

1 INTRODUCTION

Two-stage voting is a widely-used democratic process to aggregate voters' preferences into a single winner. In general, a two-stage voting mechanism elicits information about voters' preferences over the candidates and admits a subset of the candidates to the second stage, at which point another round of information elicitation through voting ballots decides the final winner. *Plurality with runoff* is the most famous two-stage voting mechanism and is the most commonly used all around the world to elect presidents.¹ In this method, each voter is asked to report their most preferred candidate in the first round, and if a candidate receives a simple

majority (more than half) of the votes, he wins the election. Otherwise, the two candidates with the highest number of votes are admitted to the second round, and majority voting between them determines the final winner.

Having a runoff round is beneficial for several reasons. For instance, even if a voter's top choice does not have a chance to be the winner, his vote still counts and might affect the outcome of the election through the second round. In addition, there is room for debates between the two rounds, and voters can deliberate on their decision. Furthermore, the final winner of voting rules with runoff will have the support of the majority of the voters. However, plurality with runoff has several downsides that have been extensively studied in the literature [14]. In this regard, Delemazure et al. [14] raised the following question:

> "... is it possible to keep the nice benefit of the two-round protocol without having to bear all the drawbacks of plurality at the first round?"

With uni-nominal ballots, we are limited to choosing the two candidates with the highest plurality scores as the finalists. One approach to give a positive answer to the above question is to use a different ballot design. To this end, Delemazure et al. [14] suggest approval ballots for the first round.

Approval with runoff voting rules not only are theoretically interesting but also have been used in practice. In 2021, the mayoral election of St. Louis (Missouri, US) used this rule. In the first round, 44,571 voters cast approval votes for four candidates. The two candidates with the highest number of approvals were admitted to the second round, and the (uni-nominal) vote of 58,237 voters determined the final winner of the election.

Using approval ballots in the first round enables the voting mechanism to apply a wider range of rules to admit two candidates to the runoff round [14]. This raises the problem of finding the *optimal* way of selecting the two finalists. Delemazure et al. [14] study this problem by comparing various rules designed for approval-based committee selection (in short, ABC rules), using an axiomatic approach. However, they do not specifically discuss the quality of the final winner of the election.

Our goal is to compare different approval with runoff voting rules using a quantitative approach. Specifically, we use the *implicit utilitarian framework* introduced by Procaccia and Rosenschein [26], which postulates that voters have cardinal utilities for the candidates and the vote that each voter submits stems from his utilities. For example, if the voting ballot asks a voter for his ranking over the candidates, it is assumed that he ranks the candidates in a non-ascending order of his utility for them. Similarly, with approval ballots, it is assumed that each voter only approves the candidates for which his utility is higher than a specific threshold. Our assumption is that all the voters use the same threshold; one interpretation is that the election designer decides on the threshold

¹Plurality with runoff is used in 83 countries, while only 22 countries use the singlestage plurality. See https://en.wikipedia.org/wiki/Two-round_system.

Proc. of the 22nd International Conference on Autonomous Agents and Multiagent Systems (AAMAS 2023), A. Ricci, W. Yeoh, N. Agmon, B. An (eds.), May 29 – June 2, 2023, London, United Kingdom. © 2023 International Foundation for Autonomous Agents and Multiagent Systems (www.ifaamas.org). All rights reserved.

and asks the voters to approve all candidates for which their utility is above the threshold. One could consider a more general setting in which voters use different thresholds, but in this case, no rule has desirable distortion (independent of the number of voters).

In this framework, the *social welfare* of a candidate is defined as the sum of the utilities of all the voters for her, and the optimal candidate is considered to be the one with the highest social welfare. The goal of a voting rule is to minimize the worst-case ratio between the maximum possible social welfare to the social welfare of the selected outcome. This quantitative measure is called *distortion*. When comparing different approval with runoff voting systems, we seek a *pair-selection rule*, which selects a pair of candidates based on approval ballots, such that applying this rule followed by a majority runoff achieves low distortion.

We also analyze the effect of the majority runoff stage on the quality of the selected winner by contrasting it with two alternatives: (1) conducting approval voting *without* a runoff and (2) conducting approval voting with a *proportional runoff*. The former is the standard single-stage approval voting in which a single winner is selected directly based on the approval votes. In the latter, instead of deterministically selecting the finalist preferred by a majority, we select each finalist with a probability proportional to the number of voters who prefer her to the other finalist in the runoff round. We find the optimal distortion values achievable in almost all three settings by both deterministic and randomized rules.

1.1 Our Results

We consider a voting setting with *n* voters and *m* candidates. Each voter has a utility for each candidate and following the literature [5] utilities of a voter for different candidates sum up to 1. We assume that each voter casts his approval ballot considering threshold $\tau \in [0, 1]$. This value is either selected by the election designer or is obvious from the context of the election.

We begin by analyzing the single-stage approval voting (without runoff), which we use as a benchmark to compare with the distortion values in the other with-runoff settings. We achieve (asymptotically) tight bounds on distortion for all values of $\tau \in [0, 1]$. For deterministic rules and for any $\tau \in [0, 1]$, we can achieve optimal distortion by selecting the candidate with the highest number of approvals. We show that, among all possible thresholds, $\tau = \frac{1}{m}$ gives us the optimal distortion which is $\Theta(m)$. For randomized rules, we can achieve better distortion bounds. The optimal distortion value is $\Theta(\sqrt{m})$ which is achievable at $\tau = \frac{1}{\sqrt{m}}$.

Next, we turn to approval voting with a majority runoff. In this case for deterministic rules, we show that by admitting the two candidates with the highest number of approvals to the runoff, we can achieve optimal distortion for all values of $\tau \in [0, 1]$. However, in comparison to the without runoff version, distortion increases by a factor of *m* for all values of τ . In this setting, among all thresholds, $\tau = \frac{1}{m}$ gives us the optimal distortion of $\Theta(m^2)$. Moreover, for randomized rules, the optimal distortion increases to $\Theta(m)$. We pinpoint the use of majority runoff as the culprit.

To curb distortion in two-stage approval voting, we propose and analyze approval voting with proportional runoff. We find that by choosing the two candidates with the highest number of approvals (the rule that is optimal for the voting with a majority runoff) we

Table 1: Summary of results for the optimal distortion values of approval voting with different runoff scenarios. All upper bound results use the threshold $\tau = \frac{1}{m}$, except for the case of randomized rules with no runoffs which uses $\tau = \frac{1}{\sqrt{m}}$.

	No Runoffs	Majority	Proportional
Deterministic Randomized	$ \begin{array}{c} \Theta(m) \\ \Theta(\sqrt{m}) \end{array} $	$ \begin{array}{c} \Theta(m^2) \\ \Theta(m) \end{array} $	$\Theta(m)$ $O(m), \Omega(m^{0.6})$

can get back to $\Theta(m)$ distortion. This improvement also holds for all values of τ . However, for randomized rules, we show that we cannot decrease the distortion to $O(\sqrt{m})$ as any rule incurs $\Omega(m^{0.6})$ distortion.

All missing proofs are available in the full version.²

Finally, we conduct simulations based on synthetic data, and real-world data sets of ranked preferences [24]. We evaluate the empirical performance of several ABC rules by measuring their average-case approximation ratio of the maximum social welfare.

2 RELATED WORK

This work extends the notion of distortion in the utilitarian framework [26], which has been extensively studied over the past decade [2]. Caragiannis and Procaccia [13] show that the distortion of the plurality rule is $O(m^2)$. This bound is proven to be the best possible among the deterministic ordinal voting rules [12]. Boutilier et al. [10] prove that any randomized rule incurs a distortion of at least $\Omega(\sqrt{m})$ and present a randomized rule with distortion of $O(\sqrt{m \log^* m})$. Recently, Ebadian et al. [15] closed this gap by proposing the *stable lottery rule* which achieves $\Theta(\sqrt{m})$ distortion. Borodin et al. [9] extend this result for the case that we only have access to the top-*t* preferred candidates of each voter.

There is also a large body of literature on metric distortion, where voters and candidates are assumed to be embedded in a metric space [1, 3]. In this setting, the distortion of any deterministic rule is known to be at least 3, and recently, it has been proved that this distortion is achievable [20, 22]. In addition, there are several works that consider a specific setting and give bounds on the distortion or design algorithms with good distortion in that setting [16–19]. A closely related one is the work of Pierczyński and Skowron [25] that discusses the distortion of approval voting in the metric setting.

Another line of research that our work is built on is approval voting. Voting with approval ballots has gained a lot of attention in the past decade [4, 11, 21, 23]. This type of voting ballot is useful in different settings, for instance, Benade et al. [7] considers the distortion of threshold approval votes in participatory budgeting. Moreover, the approval voting with runoff rule which we are investigating was introduced by Sanver [27] and further investigated by Delemazure et al. [14].

3 PRELIMINARIES

For $t \in \mathbb{N}$, define $[t] = \{1, 2, ..., t\}$, and for a finite set *S*, define $\Delta(S)$ to be the set of all probability distributions over *S*.

²Full version: www.cs.toronto.edu/~nisarg/papers/distortion-approval-runoff.pdf

A single-winner election consists of a set N = [n] of n voters, and a set $C = \{c_1, c_2, \ldots, c_m\}$ of m candidates. We assume that each voter $i \in N$ has a utility function $u_i : C \to \mathbb{R}_{\geq 0}$ over the candidates, where $u_i(c)$ is her utility for candidate c. For $x \in \Delta(C)$ we define $u_i(x) = \mathbb{E}_{c \sim x}[u_i(c)]$. Following the literature [6], we work with unit-sum utility functions, where $\sum_{c \in C} u_i(c) = 1$ for each $i \in N$.

Let $\vec{u} = (u_1, u_2, \dots, u_n)$ be the utility profile. Define the social welfare of a candidate $c \in C$ to be $SW(c, \vec{u}) = \sum_{i \in N} u_i(c)$. The goal of the election is to select a candidate with the maximum social welfare. The challenge is that we do not have access to the utilities, and eliciting them directly would place an undue cognitive burden on the voters. Hence, the election designer designs a voting system, which operates in one or more sequential stages. In each stage, a voting ballot elicits some partial information about voter utilities, and the design of the ballot may depend on the information collected in previous stages.

We are primarily interested in two voting systems: (single-stage) approval voting and (two-stage) approval voting with runoff.

3.1 Approval Voting

Single-stage approval voting is conducted using approval ballots, where each voter approves an unranked subset of the candidates. We model this using a threshold $\tau \in [0, 1]$ such that each voter approves all the candidates for which she has utility at least τ . When τ is explicitly set by the designer, this is known as threshold approval voting [8], but it can also be used as a model for the voters converting utility functions to approval votes. We refer to such ballots as τ -approval ballots.

Let $\pi_i \subseteq C$ be the approval vote of voter i, and $\vec{\pi} = (\pi_1, \pi_2, ..., \pi_n)$ be the approval profile. A (randomized) approval voting rule f: $(2^C)^n \to \Delta(C)$ maps an approval profile to a distribution over the candidates. We say that f is deterministic if it always outputs a distribution with singleton support.

3.2 Approval Voting with Runoff

Approval voting with runoff is a two-stage election system. In the first stage, a pair of candidates are selected as *finalists* based on approval ballots submitted by the voters, and in the second stage, an election (called a runoff) is conducted between the two finalists, where each voter specifies whom she prefers more and a runoff rule is used to select the winner. To ensure that voters break ties between equal-utility finalists consistently in the runoff election, we assume that each voter *i* has a ranking $\sigma_i : [m] \rightarrow C$, where $\sigma_i(j)$ refers to the *j*-th most preferred candidate of voter *i* that is consistent with her utility function, i.e., $u_i(\sigma_i(j)) \ge u_i(\sigma_i(j'))$ for all j < j'. In the runoff election between any two finalists, each voter *i* votes for the one who is higher up in her ranking σ_i . Let $\vec{\sigma} = (\sigma_1, \sigma_2, \dots, \sigma_n)$ denote the profile of these rankings.

Formally, in the first stage, a (randomized) approval-based pairselection rule $f_1 : (2^C)^n \to \Delta(C^2)$ takes as input an approval profile and returns a distribution over pairs of candidates. In the second stage, a runoff is conducted between a pair of candidates (finalists) sampled from this distribution. For notational simplicity, we say that a runoff rule f_2 takes as input the distribution over pairs of candidates from the first stage $f_1(\vec{\pi})$ and the ranking profile $\vec{\sigma}$ and returns a distribution over the candidates. Together, we can denote an entire system of approval voting with runoff as a voting rule $f_1 \circ f_2(\vec{\pi}, \vec{\sigma}) = f_2(f_1(\vec{\pi}), \vec{\sigma})$. In this work consider two runoff rules:

- *Majority Runoff* (maj). This is the canonical runoff method, in which, once a pair of finalists is sampled from the distribution returned in the first stage, the finalist preferred by a majority of the voters is selected as the winner (deterministically).³
- Proportional Runoff (prop). This is a novel runoff method that we introduce and study, in which, once a pair of finalists is sampled from the distribution returned in the first stage, each finalist is selected with a probability equal to the fraction of voters who prefer it. Unlike majority runoff, proportional runoff uses randomization to select the winner among the two finalists.

3.3 Distortion in Approval Voting

As stated earlier, our goal is to select a candidate with high social welfare. Since the voting systems defined above have access to only partial information about voter utilities, we use the notion of *distortion* proposed by Procaccia and Rosenschein [26] to quantify how well a voting rule f maximizes social welfare.

Define the distortion of a distribution over candidates $x \in \Delta(C)$ on a utility profile \vec{u} as:

dist
$$(x, \vec{u}) = \frac{\max_{c \in C} SW(c, \vec{u})}{SW(x, \vec{u})}.$$

For a single-stage approval voting rule f, define its distortion for utility profile \vec{u} with respect to threshold τ as dist_{τ} $(f, \vec{u}) =$ dist $(f(\vec{\pi}), \vec{u})$, where $\vec{\pi}$ is the approval profile induced by utility profile \vec{u} under threshold τ . The (overall) distortion of f with respect to τ is dist_{τ} $(f) = \sup_{\vec{u}} \operatorname{dist}_{\tau}(f, \vec{u})$.

For a pair selection rule f_1 and runoff rule $f_2 \in \{\text{maj, prop}\}\)$ in two-stage approval voting with runoff, define its distortion for a consistent pair of utility profile \vec{u} and ranking profile $\vec{\sigma}$ with respect to threshold τ as dist $_{\tau}(f_2 \circ f_1, \vec{u}, \vec{\sigma}) = \text{dist}(f_2 \circ f_1(\vec{\pi}, \vec{\sigma}), \vec{u})$, where $\vec{\pi}$ is again the approval profile induced by utility profile \vec{u} under threshold τ . The (overall) distortion of f with respect to τ is dist $_{\tau}(f_2 \circ f_1) = \sup_{(\vec{u}, \vec{\sigma})} \text{dist}_{\tau}(f_2 \circ f_1, \vec{u}, \vec{\sigma})$, where the supremum is over consistent pairs of utility profiles and ranking profiles.

4 APPROVAL VOTING

We begin with an analysis of the simpler (single-stage) approval voting, which we use as a benchmark in our analysis of approval voting with runoff in the next section.

4.1 Deterministic Rules

First, we analyze the case where we want to select a winner *deterministically* based on τ -approval ballots. The next result shows that when τ is too large, none of the voters might approve any candidate, and a deterministic winner selected without any information about voter utilities might incur unbounded distortion.

THEOREM 4.1. For $\tau > \frac{1}{m-1}$, any deterministic rule with τ -approval ballots incurs unbounded distortion.

³In case of a tie, where each finalist is preferred by exactly half of the voters, either can be selected as the winner and our proofs continue to work.

PROOF. Suppose none of the voters approve any candidate and a deterministic voting rule selects candidate *c* as the winner. We construct the underlying utility profile \vec{u} in which every voter *i* has utility $u_i(c') = \frac{1}{m-1}$ for every candidate $c' \neq c$, and $u_i(c) = 0$. Note that this is consistent with empty τ -approval ballots for $\tau > \frac{1}{m-1}$. In this case, SW(c, \vec{u}) = 0 whereas SW(c', \vec{u}) = $\frac{n}{m-1} > 0$ for any other candidate c', resulting in unbounded distortion.

As empty approval ballots are uncommon, we briefly show that when $\tau > \frac{1}{m-1}$ and that every voter approves at least one candidate (i.e., their top choice), distortion is at least $\Omega(m)$. Suppose every voter approves only one candidate, and the number of approvals of each candidate is $\frac{n}{m}$. Consider an arbitrary deterministic rule, and suppose it selects candidate c_1 , whose approvals have utility $\frac{1}{m}$, while the approvals of other candidates have utility 1. Then, distortion is at least $\frac{n/m \cdot 1}{n/m \cdot 1/m} = \Omega(m)$. In contrast, when $\tau \leq \frac{1}{m}$, every voter must approve at least one

In contrast, when $\tau \leq \frac{1}{m}$, every voter must approve at least one candidate by the unit-sum assumption, as $\max_{c} u_i(c) \geq \frac{1}{m} \sum_{c} u_i(c) = \frac{1}{m}$. Hence, the pessimistic scenario in Theorem 4.1, in which the approval ballots of all voters is empty, can no longer arise. The following result shows an upper bound we can place on the distortion in this case, using the most straightforward voting rule that selects the most approved candidate as the winner. We later show that this is optimal up to a constant factor.

THEOREM 4.2. For $\tau \leq \frac{1}{m}$, selecting the most approved candidate based on τ -approval ballots achieves a distortion of at most $\frac{1}{\tau} + m - 1$.

PROOF. Let \vec{u} be a utility profile and $\vec{\pi}$ be the induced τ -approval profile. Let *c* be the most approved candidate with *q* approvals. Then, SW(*c*, \vec{u}) $\geq q \cdot \tau$. Since voter utilities are unit-sum and $\tau \leq \frac{1}{m}$, each voter approves at least one candidate. Hence, $q \geq \frac{n}{m}$.

Let c^* be an optimal candidate with the maximum social welfare under \vec{u} . Then, SW $(c^*, \vec{u}) \leq q \cdot 1 + (n - q) \cdot \tau$, since at most q voters who approve c^* can have utility at most 1 for it and the rest have utility less than τ for it. Thus, the distortion is bounded by

$$\frac{q+(n-q)\cdot\tau}{q\cdot\tau}\leqslant\frac{1}{\tau}+\frac{n}{q}-1\leqslant\frac{1}{\tau}+m-1,$$

where, in the last inequality, we used the fact that $q \ge \frac{n}{m}$.

We now prove that this upper bound is tight for deterministic rules up to a constant factor. Note that for $\tau \leq 1/m$ and $m \geq 2$, $1/\tau - 1 \geq 1/3 \cdot (1/\tau + m - 1)$.

THEOREM 4.3. For $m \ge 3$ and $\tau \le \frac{1}{m-1}$, any deterministic rule with τ -approval ballots incurs a distortion of at least $\frac{1}{\tau} - 1$.

PROOF. Suppose that for each $i \in [m]$, there are n/m voters who approve candidates c_i and $c_{(i \mod m)+1}$. Every voter has utility $1 - \tau$ for their top choice, τ for their second choice, and 0 for the rest.

Let *c* be the candidate selected by a deterministic rule. Let the 2n/m voters approving *c* have utility τ for *c* and utility $1 - \tau$ for their other approved candidate. Pick any candidate $c^* \neq c$, and let the 2n/m voters approving c^* have utility $1 - \tau$ for c^* and τ for their other approved candidate.

Under this utility profile \vec{u} , SW $(c, \vec{u}) = \tau \cdot \frac{2n}{m}$ whereas SW $(c^*, \vec{u}) = (1-\tau) \cdot \frac{2n}{m}$. Hence, the distortion is at least $\frac{(1-\tau) \cdot 2n/m}{\tau \cdot 2n/m} = \frac{1}{\tau} - 1$. \Box

We conclude by noting the distortion achievable by deterministic rules in single-stage approval voting (along with the optimal choice of τ) based on the above results.

COROLLARY 4.4. For deterministic rules with τ -approval ballots, the optimal distortion is $\Theta(m)$, which can be achieved by at $\tau = \frac{1}{m}$ by selecting the most approved candidate.

4.2 Randomized Rules

We now proceed with randomized rules for single-stage approval voting. Recall that when $\tau > \frac{1}{m-1}$, deterministic rules incur unbounded distortion due to the possibility of none of the voters approving any candidate. In contrast, we show that with randomized rules, improved distortion bounds can be achieved precisely by using such high values of τ . Our starting point is the simple observation that selecting a candidate uniformly at random already achieves a distortion of *m* regardless of τ and the approval profile because the optimal candidate is selected with a probability of $\frac{1}{m}$. In the following theorem, we show that mixing uniformly random selection with the deterministic strategy of selecting the most approved candidate achieves a significantly better distortion, as low as $O(\sqrt{m})$ when $\tau = 1/\sqrt{m}$.

THEOREM 4.5. For $\tau \in [\frac{1}{m}, 1]$, given τ -approval ballots, the randomized rule f that,

with probability 1/2, returns the most approved candidate, and
with probability 1/2, returns a candidate uniformly at random, achieves a distortion of at most 2 · (¹/_τ + mτ).

PROOF. Consider any utility profile \vec{u} and induced τ -approval profile $\vec{\pi}$. Let c be the most approved candidate with q approvals. Hence, SW $(c, \vec{u}) \ge q\tau$. It is easy to see that uniformly random selection achieves an expected social welfare of $\frac{n}{m}$. Hence, the expected social welfare under f is SW $(f(\vec{\pi}), \vec{u}) \ge \frac{1}{2} \cdot (q\tau + \frac{n}{m})$. Let c^* be an optimal candidate with the maximum social welfare. Note that each of at most q voters who approve c^* has utility at most 1 for it, while the rest have utility at most τ for it. Hence, SW $(c^*, \vec{u}) \le q \cdot 1 + (n - q)\tau$. Therefore,

$$\operatorname{dist}_{\tau}(f) \leq \frac{q + (n - q) \cdot \tau}{\frac{1}{2} \cdot (q\tau + n/m)} \leq 2 \cdot \left(\frac{1}{\tau} + m\tau\right). \qquad \Box$$

By setting $\tau = \frac{1}{\sqrt{m}}$, the theorem above yields a distortion of $O(\sqrt{m})$, which improves upon the best distortion attainable with deterministic rules.

It is worth mentioning that while using uniformly random selection with 1/2 probability may seem unjustifiable, changing the 1/2 to any (ever so small) constant probability retains the distortion guarantees of Theorem 4.5 asymptotically. Furthermore, if all voters prefer one candidate to another, shifting any probability mass placed on the latter (Pareto dominated) candidate to the former can only improve distortion.

Now, we show the tightness of the bounds given in Theorem 4.5.

THEOREM 4.6. Any randomized rule with τ -approval ballots incurs a distortion of at least $\frac{m}{2}$ for $\tau \leq \frac{1}{2m}$, and $\frac{1}{8} \cdot (\frac{1}{\tau} + m\tau)$ for $\tau \geq \frac{1}{2m}$.

PROOF. First, we prove the result for $\tau \ge 1/\sqrt{m}$. In this case, since $1/\tau \le m\tau$, it is sufficient to prove a lower bound of $\frac{1}{4} \cdot m\tau$.

Consider an approval profile $\vec{\pi}$ in which for each $i \in [m]$, there are n/m voters approving only candidate c_i . Let f be any randomized rule. There must exist a candidate c that is selected under $f(\vec{\pi})$ with probability at most $\frac{1}{m}$. Now, consider a consistent utility profile \vec{u} , in which the n/m voters approving c have utility 1 for it and 0 for every other candidate; while every other voter has utility τ for her approved candidate, $\tau/2$ for c, and the other $1 - 3\tau/2$ utility divided equally between the remaining candidates. In this case, SW $(c, \vec{u}) \ge n\tau/2$. Whereas, for every $c' \in C \setminus \{c\}$, SW $(c', \vec{u}) \le n/(m-1)$ because, due to symmetry, a social welfare of at most n (precisely $n - SW(c, \vec{u})$) is divided equally between the remaining m - 1 candidates.

$$\begin{aligned} \operatorname{dist}_{\tau}(f) &\geq \frac{\operatorname{SW}(c, \vec{u})}{\frac{1}{m} \cdot \operatorname{SW}(c, \vec{u}) + \left(1 - \frac{1}{m}\right) \cdot \frac{n}{m-1}} \\ &\geq \frac{1}{\frac{1}{m} + \frac{2}{(m-1) \cdot \tau}} \geq (m-1) \cdot \tau \geq \frac{1}{4} \cdot m\tau. \end{aligned}$$

Next, we consider $\frac{1}{\sqrt{m}} \ge \tau \ge \frac{1}{2m}$. Here, since $1/\tau \ge m\tau$, it is sufficient to prove a lower bound of $\frac{1}{4\tau}$. Consider an approval profile $\vec{\pi}$ in which every voter approves the set of candidates $A_{\tau} = \{1, 2, \dots, \lceil \frac{1}{2\tau} \rceil\}$. Let *c* be the candidate among A_{τ} that is selected with probability at most $\frac{1}{|A_{\tau}|} \le 2\tau$ under $f(\vec{\pi})$. Consider a consistent utility profile \vec{u} in which every voter has utility τ for every candidate in $A_{\tau} \setminus \{c\}$ (this is less than 1/2 in total), and the remaining utility of at least 1/2 for *c*. Hence, SW(*c*, $\vec{u}) \ge n/2$; for all $c' \in A_{\tau} \setminus \{c\}$, SW($c', \vec{u}) = n\tau$; and, the social welfare of every other candidate is 0. Since *c* is selected with probability at most 2τ by *f*,

$$\operatorname{dist}_{\tau}(f) \geq \frac{\operatorname{SW}(c, \vec{u})}{2\tau \cdot \operatorname{SW}(c, \vec{u}) + (1 - 2\tau) \cdot n\tau} \geq \frac{1}{2\tau + 2\tau} \geq \frac{1}{4\tau}$$

At $\tau = \frac{1}{2m}$, the lower bound is equal to $\frac{m}{2}$. In the instance described above with $\tau = \frac{1}{2m}$, every voter approves all the candidates, and has utility $\frac{1}{2} + \frac{1}{2m}$ for her top choice and $\frac{1}{2m}$ for every other candidate. The same lower bound of $\frac{m}{2}$ holds for lower values of $\tau < \frac{1}{2m}$ using the same example.

By Theorems 4.5 and 4.6, we identify the optimal distortion attainable using randomized rules as follows.

COROLLARY 4.7. For randomized rules with τ -approval ballots, the optimal distortion value is $\Theta(\sqrt{m})$, which is achievable at $\tau = \frac{1}{\sqrt{m}}$.

5 APPROVAL VOTING WITH MAJORITY RUNOFF

In this section, we show how distortion worsens (i.e., increases) for both deterministic and randomized rules when a majority runoff is added to the process.

It is worth remarking that additional information is gained during the runoff stage, which cannot necessarily be known from the approval ballots in the first stage. One might wonder whether this additional information can help select a better candidate; we prove that this is not true, at least in the worst case. The reason is that the imposition of a majority runoff constrains the process; e.g., a Condorcet loser — a candidate preferred to any other candidate by only a minority of voters — can never be selected as the final winner. The following example shows that this already incurs a distortion of $\Omega(m)$. *Example 5.1 (Valuable Condorcet Loser).* Consider the example in Table 2, in which $\frac{n}{2} - 1$ voters have a utility of 1 for candidate c_1 , while the other $\frac{n}{2} + 1$ voters have zero utility for c_1 .

Table 2: Utility profile of an instance where the Condorcet loser c_1 has high social welfare compared to others.

Voter	$u_i(c_1)$	$u_i(c'), \forall c' \in C \setminus \{c_1\}$
$i \in \{1, \ldots, n/2 - 1\}$	1	0
$i \in \{n/2,\ldots,n\}$	0	1/(m-1)

Under this utility profile \vec{u} , the social welfare of c_1 is SW $(c_1, \vec{u}) = \frac{n}{2} - 1$, whereas SW $(c', \vec{u}) = \frac{n/2+1}{m-1}$ for all $c' \in C \setminus \{c_1\}$. However, c_1 is the Condorcet loser because $\frac{n}{2} + 1$ voters prefer every other candidate to c_1 , so it must be selected with zero probability under approval voting with majority runoff. Hence, the distortion of any (even randomized) rule is at least $\frac{n/2-1}{(n/2+1)/(m-1)} = \Omega(m)$.

We have shown the following.

THEOREM 5.2. In approval voting with majority runoff, any (randomized) pair-selection rule incurs a distortion of $\Omega(m)$, even if the rule is given access to exact voter utilities.

In the rest of the section, we show that the optimal distortion for deterministic rules is in fact worse ($\Theta(m^2)$), while this lower bound is tight for randomized rules. In both cases, the optimal distortion is achieved at $\tau = \frac{1}{m}$, in contrast to the case of no runoff.

5.1 Deterministic Rules

Similar to Theorem 4.1, we argue that using a large value of τ can lead to high distortion for deterministic rules, as voters may not approve any candidates. Due to space limits, we defer the proof to the full version.

THEOREM 5.3. In approval voting with majority runoff, for $\tau > \frac{1}{m-2}$, any deterministic rule incurs an unbounded distortion.

In contrast, when $\tau \leq \frac{1}{m}$, each voter approves at least one candidate. A reasonable rule in this case returns the two candidates with the highest numbers of approvals, breaking ties arbitrarily. We analyze the distortion of this rule in the following lemma, and later prove that this is optimal up to a constant factor.

THEOREM 5.4. In approval voting with majority runoff, for $\tau \leq \frac{1}{m}$, selecting the two candidates with the highest numbers of approvals achieves a distortion of at most $\frac{2m}{\tau}$.

PROOF. Consider any instance with utility profile \vec{u} and approval profile $\vec{\pi}$. Let c_1 and c_2 be the two most approved candidates with q_1 and q_2 approvals, respectively, with $q_1 \ge q_2$. If c_1 wins the runoff, then by Theorem 4.2 distortion is bounded by $\frac{1}{\tau} + m - 1$ which is better than the sought $\frac{2m}{\tau}$ bound.

Next, suppose c_2 wins the runoff. Note that c_2 must be preferred to c_1 by at least $\frac{n}{2}$ voters. Further, each such voter approves at least her most preferred candidate (which is not c_1) due to $\tau \leq \frac{1}{m}$. Hence, candidates in $C \setminus \{c_1\}$ have a total of at least $\frac{n}{2}$ approvals. Since c_2 has the highest number of approvals among such candidates, $q_2 \geq$ $\frac{n/2}{m-1} \ge \frac{n}{2m}$. Thus, SW $(c_2, \vec{u}) \ge \frac{n\tau}{2m}$. Furthermore, as SW $(c, \vec{u}) \le n - SW(c_2, \vec{u})$ for any candidate $c \ne c_2$, we have that the distortion of f is at most

$$\frac{n - \mathrm{SW}(c_2, \vec{u})}{\mathrm{SW}(c_2, \vec{u})} \leq \frac{n}{n\tau/(2m)} - 1 = \frac{2m}{\tau} - 1.$$

To show the optimality of the distortion bound proven above, we can utilize Example 5.1 and the example presented in Theorem 4.3. The idea is to have a Condorcet loser that is the top rank of $\frac{n}{2} - 1$ voters with a utility of 1, which cannot win the election. The approval profile of the rest of the agents is as constructed in Theorem 4.3. In Theorem 4.3, we show the winner has a social welfare of at most $\frac{n}{m} \cdot \tau$. The social welfare of the Condorcet loser in this new example is $\frac{n}{2} - 1$. Therefore, we obtain a distortion lower bound of $\frac{n/2-1}{n/m \cdot \tau} \ge \frac{m}{2\tau} - 1$. We defer the complete proof of Theorem 5.5 to the full version.

THEOREM 5.5. For $\tau \leq \frac{1}{m-2}$, in approval voting with majority runoff, any deterministic rule incurs a distortion of at least $\frac{m}{2\tau} - 1$.

We conclude by noting the distortion achievable by deterministic rules in approval voting with majority runoff (along with the optimal choice of τ) based on the above results (Theorems 5.3 to 5.5).

COROLLARY 5.6. In approval voting with majority runoff, the optimal distortion value for deterministic rules is $\Theta(m^2)$ which can be achieved at $\tau = \frac{1}{m}$.

5.2 Randomized Rules

Next, we turn to randomized rules for approval voting with majority runoff. Recall that Theorem 5.2 shows a distortion better than O(m) is infeasible, even with randomization. We present an upper bound of O(m) that shows the optimal distortion value for randomized rules is $\Theta(m)$. Moreover, similar to the case of deterministic rules, the outcome of adding a majority runoff to approval voting is an increase in distortion of randomized rules from $\Theta(\sqrt{m})$ to $\Theta(m)$.

The following is a technical lemma showing an upper bound on the social welfare of a Condorcet loser (if existent), which is useful for proving our upper bound. The proof is provided in the full version.

LEMMA 5.7. If a candidate c is the Condorcet loser in an instance, then SW(c) $\leq \frac{n}{2} + \frac{n}{2m}$.

Now, we are ready to present the randomized rule that achieves the optimal distortion when a majority runoff is used. The idea is to always include the most approved candidate as a finalist, and for the second finalist, we show that mixing uniformly random selection with the deterministic strategy of selecting the second most approved candidate, achieves a distortion of O(m) at $\tau = \frac{1}{m}$. Due to space limits, we defer the proof to the full version.

THEOREM 5.8. For $\tau = \frac{1}{m}$, let c_1 and c_2 be the two candidates with highest number of approvals, then the randomized rule f that

- (1) with probability 1/2, selects (c_1, c_2) as finalists,
- (2) and with probability 1/2, selects the pair (c_1, c') with a random candidate $c' \in C \setminus \{c_1, c_2\}$ as finalists,

achieves a distortion of at most 4m.

We conclude by noting the optimal distortion attainable using randomized rules in approval voting with majority runoff.

COROLLARY 5.9. In approval voting with majority runoff, the optimal distortion value of randomized rules is $\Theta(m)$ which can be achieved at $\tau = \frac{1}{\sqrt{m}}$.

6 APPROVAL VOTING WITH PROPORTIONAL RUNOFF

In the previous sections, we analyzed the distortion of approval voting with and without majority runoff. Our findings show that the use of majority runoff increases distortion in both deterministic and randomized scenarios. To mitigate this, we propose an alternative runoff method - *proportional runoff* - and present a detailed analysis of approval voting with proportional runoff in this section.

6.1 Deterministic Rules

We show that the use of proportional runoff in approval voting reduces the distortion of deterministic rules from $\Theta(m^2)$, observed when majority runoff is used, to $\Theta(m)$.

Theorem 5.3 shows that for $\tau > \frac{1}{m-2}$, there exists an example such that the pair of candidates picked by any deterministic pair selection have zero social welfare and, hence, unbounded distortion.

COROLLARY 6.1 (THEOREM 5.3). In approval voting with proportional runoff, for $\tau > \frac{1}{m-2}$, any deterministic rule incurs unbounded distortion.

Recall that when $\tau \leq \frac{1}{m}$, every voter must approve at least one candidate. The following result analyzes the pair selection that elects the two most approved alternatives as finalists (breaking tie arbitrarily). We later prove that this is optimal up to a constant factor. In Theorem 5.4, we show that the same method achieves the optimal distortion with majority runoff.

THEOREM 6.2. In approval voting with proportional runoff, for $\tau \leq \frac{1}{m}$, selecting the two candidates with the highest number of approvals achieves a distortion of at most $8(\frac{1}{\tau} + m)$.

PROOF. Consider any instance with utility profile \vec{u} and approval profile $\vec{\pi}$. Suppose c_1 and c_2 are the two most approved candidates with q_1 and q_2 approvals respectively. If the majority of voters prefer c_1 to c_2 , then c_1 is selected with probability at least 1/2, and, by Theorem 4.2, distortion is bounded by $2 \cdot (\frac{1}{\tau} + m - 1)$. Otherwise, c_2 wins the pairwise comparison and is selected with probability at least 1/2.

Among the q_1 voters who approve c_1 , either half of them have $c_1 > c_2$ and $\Pr[c_1] \ge \frac{q_1/2}{n}$, or at least half of them have $c_2 > c_1$ and approve both c_2 and c_1 . In the latter, $q_2 \ge \frac{q_1}{2}$. Therefore, with probability at least 1/2, we select a candidate with $\frac{q_1}{2}$ (half of the maximum) approvals. Following the proof of Theorem 4.2, distortion would be bounded by $4 \cdot (\frac{1}{\tau} + m - 1)$. The only remaining case, is when $\Pr[c_1] \ge \frac{q_1/2}{n}$.

• Case $c^* = c_1$. Then, from $q_1 \ge \frac{n}{m}$, we have $\Pr[c_1] = \Pr[c^*] \ge \frac{q_1/2}{n} \ge \frac{1}{2m}$. Hence, distortion is bounded by 2m.

• Case $c^* \neq c_1$. Then, c^* has at most q_2 approvals, and

 $\mathbb{E}[\mathrm{SW}(\mathrm{prop}\circ f,\vec{u})] \ge (\Pr[c_1]\cdot q_1 + \Pr[c_2]\cdot q_2)\cdot \tau$

$$\geq \left(\frac{q_1}{2n} \cdot q_1 + \frac{1}{2} \cdot \frac{n - q_1}{m}\right)\tau$$

If $q_1 \ge \frac{n}{\sqrt{2m}}$, we have $\frac{q_1 \cdot q_1}{n} \ge \frac{n}{2m}$. Otherwise, as $\frac{n}{\sqrt{2m}} \le \frac{n}{2}$ (holds for $m \ge 2$), we have $\frac{n-q_1}{m} \ge \frac{n}{2m}$. Hence, E[SW(prop $\circ f, \vec{u}$)] $\ge \frac{n}{4m} \cdot \tau$. This bound combined with E[SW(f)] \ge Pr[c_2] $\cdot q_2 \tau$ results in

$$\mathbb{E}[\mathrm{SW}(\mathrm{prop} \circ f, \vec{u})] \ge \frac{1}{2} \left(\Pr[c_2] \cdot q_2 \tau + \frac{n}{4m} \cdot \tau \right).$$

Furthermore, SW(c^*, \vec{u}) $\leq q_2 + (n - q_2)\tau$ (approvals with utility 1 and non-approvals with utility at most τ). Therefore, distortion is bounded by

$$\begin{aligned} \frac{\mathrm{SW}(c^*, \vec{u})}{\mathrm{E}[\mathrm{SW}(\mathrm{prop} \circ f, \vec{u})]} &\leq \frac{q_2 + (n - q_2)\tau}{\frac{1}{2} \left(\mathrm{Pr}[c_2] \cdot q_2\tau + \frac{n}{4m}\tau \right)} \\ &\leq 2 \cdot \frac{q_2 + n\tau}{\frac{1}{2} \cdot q_2\tau + \frac{n}{4m}\tau} \leqslant 8 \left(\frac{1}{\tau} + m \right). \quad \Box \end{aligned}$$

We now prove that this upper bound is tight for deterministic rules up to a constant factor. Note that for $\tau \leq \frac{1}{m}$, $\frac{1}{\tau} + m \leq \frac{2}{\tau}$. As the lower bound construction is similar to Theorem 4.3, we defer the proof to the full version.

THEOREM 6.3. In approval voting with proportional runoff, for $\tau \leq \frac{1}{m-2}$, any deterministic rule incurs a distortion of at least $\frac{1}{2} \cdot (\frac{1}{\tau} - 1)$.

We conclude by noting the optimal distortion for deterministic rules with proportional runoff.

COROLLARY 6.4. In approval voting with proportional runoff, the optimal distortion value for deterministic rules is $\Theta(m)$ which can be achieved at $\tau = \frac{1}{m}$.

6.2 Randomized Rules

Now, we turn to randomized rules in approval voting with proportional runoff. The improvement in distortion of deterministic rules with proportional runoff compared to majority runoff, hints that distortion of randomized rules should also improve from $\Theta(m)$ when majority runoff is used. While we were unsuccessful in finding upper bounds better than O(m), we prove that distortion in this setting is $\omega(\sqrt{m})$; more specifically, we prove that it is $\Omega(m^{0.6})$, and we leave this gap in the optimal distortion value (between $\Omega(m^{0.6})$ and O(m)), as an open problem.

The following observation helps to apply some known results in previous settings to the setting with proportional runoff.

PROPOSITION 6.5. Let f be a pair selection rule. Then, for all $\tau \in [0, 1]$ and m, we have

$$\frac{1}{2}\operatorname{dist}_{\tau}(m) \leq \operatorname{dist}_{\tau}(\operatorname{prop} \circ f) \leq 2 \cdot \operatorname{dist}_{\tau}(\operatorname{maj} \circ f)$$

where $\operatorname{dist}_{\tau}(m) = \min_{f'} \operatorname{dist}_{\tau}(f')$ is the optimal distortion of all randomized approval voting rules.

PROOF. As proportional runoff selects the majority winner by a probability of at least $\frac{1}{2}$ (at least n/2 voters prefer the majority

winner), $E[SW(prop \circ f)] \ge E[\frac{1}{2}SW(maj \circ f)]$, which yields the second inequality.

The first inequality follows from the fact that $E[SW(prop \circ f)] \leq E_{(c_1,c_2)\sim f}[SW(c_1)+SW(c_2)] = 2 \cdot E_{c\sim f}[SW(c)]$, where the last term is an expectation with marginal probabilities that *c* appears in the pair returned by *f*. This is similar to drawing two candidates from a single-stage voting rule. Thus, any lower bound on distortion of single-stage approval voting, holds for approval voting with runoff by an additional factor of 1/2.

By the above observation the prior bounds on the distortion of approval voting with or without majority runoff, we conclude the following bounds for the setting with proportional runoff.

COROLLARY 6.6. In approval voting with proportional runoff, $\tau = \frac{1}{m}$, there exists a randomized rule that achieves distortion of O(m). Furthermore, any randomized rule incurs a distortion of $\Omega(m)$ for $\tau \leq \frac{1}{m}$, and $\Omega(\frac{1}{\tau} + m\tau)$ for $\tau \geq \frac{1}{m}$.

PROOF. By Proposition 6.5, the upper bound follows from Theorem 5.8 and the lower bound follows from Theorem 4.6. □

So far, we have shown that distortion is $\Omega(\sqrt{m})$. Theorem 6.7 presents an improved lower bound for when $\tau \ge \frac{3}{m-1}$, specifically for the setting with proportional runoff.

THEOREM 6.7. In approval voting with proportional runoff, for $\tau \in [\frac{3}{m-1}, 1]$, any randomized rule incurs a distortion of at least $\Omega(\min\{m, (m\tau)^{3/2}\})$.

For $\tau \ge \frac{1}{\sqrt{m}}$, Corollary 6.6 shows a lower bound of $\Omega(m\tau)$ which is outperformed by $\Omega((m\tau)^{3/2})$ upper bound in Theorem 6.7. For $\tau \in [\frac{3}{m}, \frac{1}{\sqrt{m}}]$, Corollary 6.6 shows a lower bound of $\Omega(\frac{1}{\tau})$ while Theorem 6.7 shows a $\Omega((m\tau)^{3/2})$. The former is a decreasing function as τ increases and the latter is an increasing function. By combining the two, we get a lower bound of $\max\{\frac{1}{\tau}, (m\tau)^{3/2}\}$ which is minimized at $\frac{1}{\tau} = (m\tau)^{3/2}$, i.e., $\tau = (\frac{1}{m})^{3/5}$. Thus, we get a lower bound of $\Omega(m^{0.6})$ for distortion in this setting.

COROLLARY 6.8. In approval voting with proportional runoff, the optimal distortion value for randomized rules is between O(m) and $\Omega(m^{0.6})$. The upper bound of O(m) is achievable at $\tau = \frac{1}{m}$.

7 EXPERIMENTS

In this section, we evaluate the empirical performance of several rules in approval voting with or without a runoff. We measure the average-case approximation ratio between the social welfare achieved by these rules and the optimal social welfare over synthetic and real-world data sets.

Rules. For two-stage rules, we investigate pair selection rules introduced by Delemazure et al. [14]. Each rule in this class selects a pair {*c*, *c'*} of the candidates maximizing $S_{\vec{\pi}}(c) + S_{\vec{\pi}}(c) - \alpha S_{\vec{\pi}}(c, c')$ for some $\alpha \in [0, 1]$ where $S_{\vec{\pi}}(c)$ is the number of the voters that approve *c*. This class is named α -AV rules. We use three rules from this class: MAV ($\alpha = 0$), PAV ($\alpha = 1/2$), and CCAV ($\alpha = 1$). We also consider the sequential versions of these rules where the first selected candidate is the most approved candidate and the second candidate is selected to maximize the desired objective given a fixed first candidate. The sequential version of MAV is the same as MAV,

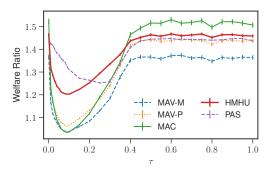


Figure 1: The average welfare ratio of different rules on synthetic data with m = 20 candidates.

but for PAV and CCAV we name their sequential version SPAV and SCCAV respectively. We use each of the rules defined in composition with the majority and proportional runoff. We also consider three single-stage rules. One deterministic rule: most approved candidate (MAC), and two randomized rules: (1) proportional to approval score (PAS) and (2) the rule that with probability 1/2 selects the most approved candidate, and with probability 1/2 selects a candidate uniformly at random (HMHU). In total, we have 13 different rules.

7.1 Synthetic Data

Data Generation. We use n = 200 voters. For an instance with m candidates, we create an approval profile as follows. We first generate m random permutations over the alternatives. For each voter, draw one of these permutations as her preference ranking, and draw a utility vector i.i.d. from a Dirichlet distribution with m concentration parameters all set to 1, i.e. Dir(1, ..., 1), and assign utilities of the drawn vector according to the preference ranking. We generate the approval votes based on τ . For each $m \in \{5, 10, 15..., 100\}$ and $\tau \in \{0, 0.01, 0.02, ..., 0.1, 0.15, 0.2, ..., 1\}$, we report the average welfare ratio achieved by the rules over 1000 generated instances. The error bars show the standard error.

Results. Figure 1 shows the average welfare ratio (to the optimal candidate) for MAV-P, MAV-M, and our single stage rules. As for the other two-stage rules, we observe a pattern similar to MAV-M and MAV-P when followed by a majority or proportional runoff respectively. We observe that the average distortion of α -AV rules has little dependence on whether we choose the two finalists by maximizing the objective globally or sequentially. α -AV rules followed with a majority runoff achieve the lowest (best) welfare ratios. Using proportional runoff worses the performance. Furthermore, for smaller values of τ , the (deterministic) rule MAC outperforms randomized single-stage rules (HMHU and PAS) and the two-stage rules with proportional runoff.

From plots in the full version, we observe that the average welfare ratio as a function of τ , decreases up to a certain value of τ and then starts to increase, and this critical point depends on the value of *m*. This raises the question of what is the optimal value of τ for each *m*. To address this question, in Figure 2, we depict the optimal value of τ for different rules, and observe that the best τ is asymptotically 2/m for all the rules except PAS.

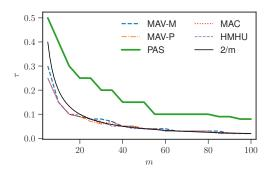


Figure 2: The value of τ that gives the best distortion for different voting rules.

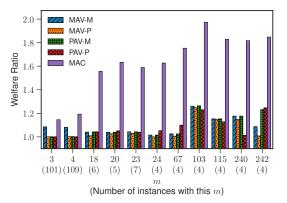


Figure 3: The average welfare ratio of different rules on instances based on PrefLib SOC data with $\tau = \frac{2}{m}$.

7.2 PrefLib Data

We also run our experiment on 134 different real-world datasets from PrefLib [24] (all datasets of type SOC, i.e., Strict Orders-Complete List). We exclude the instances with less than 3 candidates. Similar to the synthetic data experiments, we draw the utility vector of each voter independently from the *m*-simplex and change its order to make it consistent with the preference ranking. Based on these utilities and with $\tau = 2/m$ (the optimal value suggested by our prior experiment), we generate the approval votes and run our rules. The average welfare ratio of some of the rules on this data for different values of *m* is presented in Figure 3. The single-stage MAC rule performs significantly worse than the two-stage rules followed by either a proportional or majority runoff.

8 DISCUSSION

We studied the class of approval with runoff rules based in the utilitarian distortion framework. We show that, compared to the single-stage setting, distortion increases substantially when a majority runoff is used in the second round. We proposed the randomized proportional runoff system, and showed that for deterministic rules, it keeps distortion as low as it is in the single-stage setting. However, for randomized rules, we leave the optimal distortion value of approval voting with proportional runoff as an open question.

REFERENCES

- Elliot Anshelevich, Onkar Bhardwaj, Edith Elkind, John Postl, and Piotr Skowron. 2018. Approximating optimal social choice under metric preferences. Artificial Intelligence 264 (2018), 27–51.
- [2] Elliot Anshelevich, Aris Filos-Ratsikas, Nisarg Shah, and Alexandros A. Voudouris. 2021. Distortion in Social Choice Problems: The First 15 Years and Beyond. In Proc. of 30th IJCAI. 4294–4301.
- [3] Elliot Anshelevich and John Postl. 2017. Randomized social choice functions under metric preferences. *Journal of Artificial Intelligence Research* 58 (2017), 797–827.
- [4] Enriqueta Aragones, Itzhak Gilboa, and Andrew Weiss. 2011. Making statements and approval voting. *Theory and decision* 71, 4 (2011), 461–472.
- [5] Haris Aziz. 2020. Justifications of welfare guarantees under normalized utilities. ACM SIGecom Exchanges 17, 2 (2020), 71–75.
- [6] Haris Aziz. 2020. Justifications of welfare guarantees under normalized utilities. ACM SIGecom Exchanges 17, 2 (2020), 71–75.
- [7] Gerdus Benade, Swaprava Nath, Ariel D Procaccia, and Nisarg Shah. 2021. Preference elicitation for participatory budgeting. *Management Science* 67, 5 (2021), 2813–2827.
- [8] Gerdus Benade, Swaprava Nath, Ariel D Procaccia, and Nisarg Shah. 2021. Preference elicitation for participatory budgeting. *Management Science* 67, 5 (2021), 2813–2827.
- [9] Allan Borodin, Daniel Halpern, Mohamad Latifian, and Nisarg Shah. 2022. Distortion in voting with top-t preferences. In Proc. of 31st IJCAI. 116–122.
- [10] Craig Boutilier, Joannis Caragiannis, Simi Haber, Tyler Lu, Ariel D Procaccia, and Or Sheffet. 2015. Optimal social choice functions: A utilitarian view. Artificial Intelligence 227 (2015), 190–213.
- [11] Steven J Brams and M Remzi Sanver. 2009. Voting systems that combine approval and preference. In *The mathematics of preference, choice and order*. Springer, 215–237.
- [12] Ioannis Caragiannis, Swaprava Nath, Ariel D Procaccia, and Nisarg Shah. 2017. Subset selection via implicit utilitarian voting. *Journal of Artificial Intelligence Research* 58 (2017), 123–152.
- [13] Ioannis Caragiannis and Ariel D Procaccia. 2011. Voting almost maximizes social welfare despite limited communication. Artificial Intelligence 175, 9-10 (2011), 1655–1671.

- [14] Théo Delemazure, Jérôme Lang, Jean-François Laslier, and Remzi Sanver. 2022. Approval with Runoff. In Proceedings of the Thirty-First International Joint Conference on Artificial Intelligence, IJCAI-22. International Joint Conferences on Artificial Intelligence Organization, 230–236.
- [15] Soroush Ebadian, Anson Kahng, Dominik Peters, and Nisarg Shah. 2022. Optimized distortion and proportional fairness in voting. In *Proceedings of the 23rd* ACM Conference on Economics and Computation. Association for Computing Machinery, New York, NY, USA, 563–600.
- [16] Brandon Fain, Ashish Goel, Kamesh Munagala, and Nina Prabhu. 2019. Random dictators with a random referee: Constant sample complexity mechanisms for social choice. In *Proceedings of the AAAI Conference on Artificial Intelligence*, Vol. 33. 1893–1900.
- [17] Aris Filos-Ratsikas, Evi Micha, and Alexandros A Voudouris. 2020. The distortion of distributed voting. Artificial Intelligence 286 (2020), 103343.
- [18] Aris Filos-Ratsikas and Alexandros A Voudouris. 2021. Approximate mechanism design for distributed facility location. In International Symposium on Algorithmic Game Theory. Springer, 49-63.
- [19] Mohammad Ghodsi, Mohamad Latifian, and Masoud Seddighin. 2019. On the distortion value of the elections with abstention. In Proc. of 33rd AAAI, Vol. 33. 1981–1988.
- [20] Vasilis Gkatzelis, Daniel Halpern, and Nisarg Shah. 2020. Resolving the optimal metric distortion conjecture. In Proc. of 61st FOCS. 1427–1438.
- [21] D Marc Kilgour, Steven J Brams, and M Remzi Sanver. 2006. How to elect a representative committee using approval balloting. In *Mathematics and democracy*. Springer, 83–95.
- [22] Fatih Erdem Kizilkaya and David Kempe. 2022. Plurality Veto: A Simple Voting Rule Achieving Optimal Metric Distortion. In Proc. of 31st IJCAI. 349–355.
- [23] Martin Lackner and Piotr Skowron. 2018. Approval-Based Multi-Winner Rules and Strategic Voting. In IJCAI. 340–346.
- [24] Nicholas Mattei and Toby Walsh. 2013. Preflib: A library for preferences http://www.preflib.org. In International conference on algorithmic decision theory. Springer, 259–270.
- [25] Grzegorz Pierczyński and Piotr Skowron. 2019. Approval-based elections and distortion of voting rules. arXiv preprint arXiv:1901.06709 (2019).
- [26] Ariel D Procaccia and Jeffrey S Rosenschein. 2006. The distortion of cardinal preferences in voting. In Proc. of 10th CIA. 317-331.
- [27] M Remzi Sanver. 2010. Approval as an intrinsic part of preference. In Handbook on approval voting. Springer, 469–481.